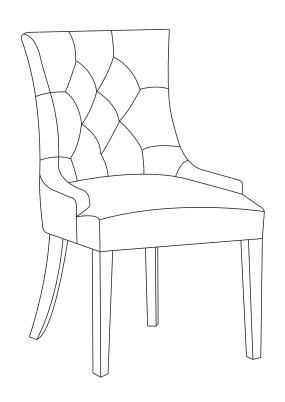
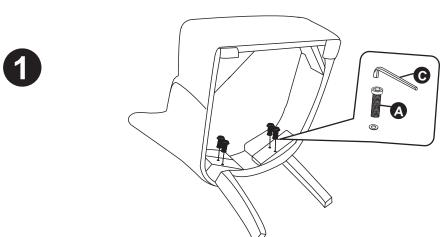
9702 - 9703

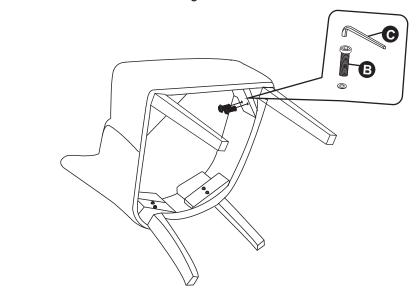
NEWBURY ASSEMBLY INSTRUCTION



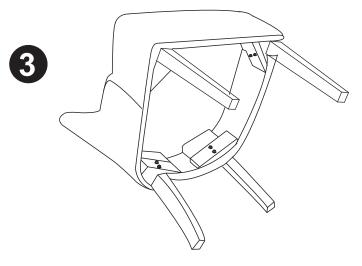
ST	CODE	PARTS			QTY.
RE LIS	Α	M8x40MM	(i)	0	4
RDWA	В	M8x55MM		0	4
HAR	С	ALLEN KEY			1




Put the screws in the holes, tight the screws, but not too tight, 90% is ok.



Put the screws in the holes, tight the screws, but not too tight, 90% is ok.





Tight all the screws to 100%

Stick the black part on the seat

CLEANING OF PU/LEATHER/FABRIC COVER-WIPE CLEAN WITH A SOFT CLOTH MOISTENED WITH WATER AND NEUTRAL DETERGENT. DO NOT USE BLEACH, CHEMICAL OR BIOLOGICAL CLEANERS

Screws need to be checked regularly and especially after first use.